Bridge Pottery

Design Process



I looked at soil, shade, client's wants/needs, existing trees and their condition. Also sectors and in particular the extent of the flood plain.



I looked at permaculture principles in relation to the site; the number of trees needed and planting areas; suitable trees for the site; local suppliers and I did a SWOC of the site.



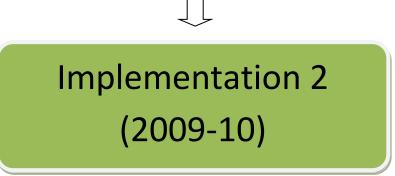
I drew up a design for the site with a 4 year action plan.



Carry out Action Plan 1



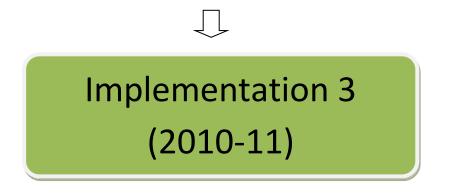
Summer 2009 – Check health of trees. Strimming and weeding round young trees. Re-stacking and chopping of logs.



Carry out Action Plan 2.



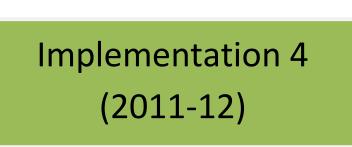
Summer 2010 – Check health of trees. Strimming and weeding round young trees. Re-stacking and chopping of logs.



Carry out Action Plan 3



Summer 2011 – Check health of trees. Strimming and weeding round young trees.



Final Action Plan



Ongoing maintenance, plus re-coppicing in the future.